# HermanMiller

Memo Desk



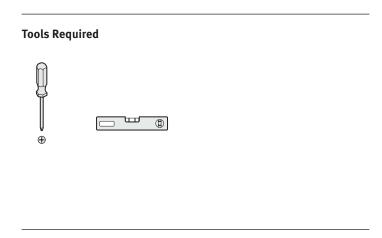
### **IMPORTANT!**

PLEASE READ THIS GUIDE THOROUGHLY BEFORE BEGINNING INSTALLATION.

IT IS STRONGLY RECOMMENDED THAT INSTALLATION BE PERFORMED BY AT LEAST 2 PEOPLE. FAILURE TO DO SO MAY RESULT IN PRODUCT DAMAGE AND/OR PERSONAL INJURY.

PLEASE SAVE THESE INSTRUCTIONS FOR DISASSEMBLY OR RECONFIGURATION.

## How to assemble your Memo Desk



### **Parts Included**







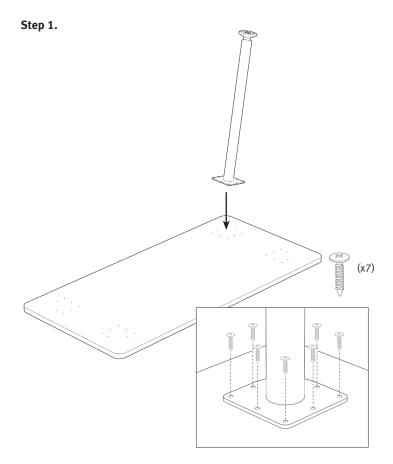
Legs (x4)

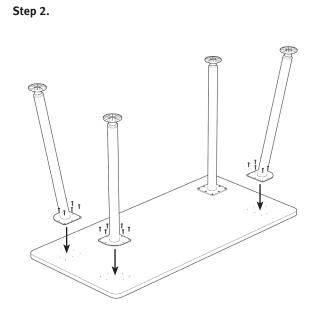


Screws (x28)

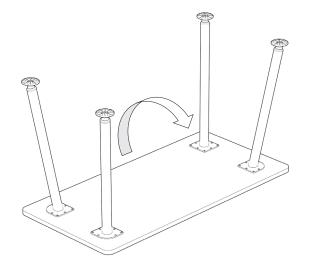
HermanMiller and ● are among the registered trademarks of Herman Miller, Inc. Printed in the UK. Please recycle. © 2020 Herman Miller, Inc. All rights reserved.







### Step 3.



Step 4.

